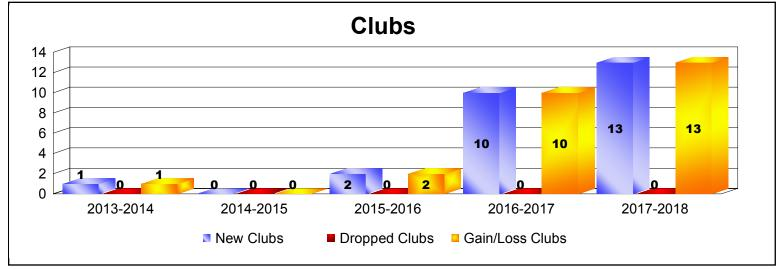
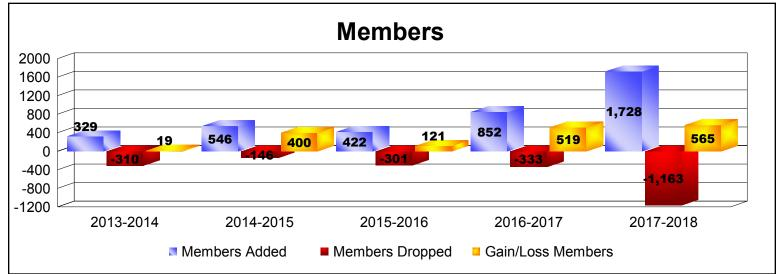
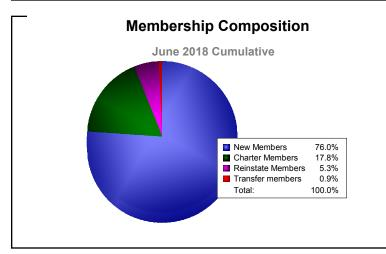
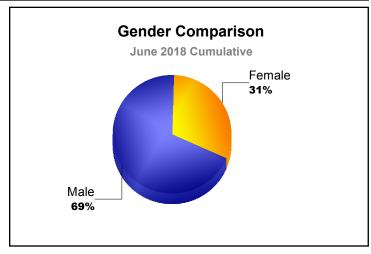
District 3232B1 As of June 2018 Cumulative

Year	New Clubs	Dropped Clubs	Gain/ Loss Clubs	New Members	Charter Members	Reinstate Members	Transfer Members	Total Member Added	Total Members Dropped	Gain/ Loss Members
2013-2014	1	0	1	295	20	11	3	329	-310	19
2014-2015	0	0	0	532	1	11	2	546	-146	400
2015-2016	2	0	2	341	41	39	1	422	-301	121
2016-2017	10	0	10	596	219	35	2	852	-333	519
2017-2018	13	0	13	1313	308	91	16	1728	-1163	565
Average	5	0	5	615	118	37	5	775	-451	325









MBR0065 Page 1 of 1 8/27/2018 9:26:12AM